

(Securities Code: 6800)

Financial Results Briefing for the Third Quarter of the Fiscal Year Ending March 31, 2024

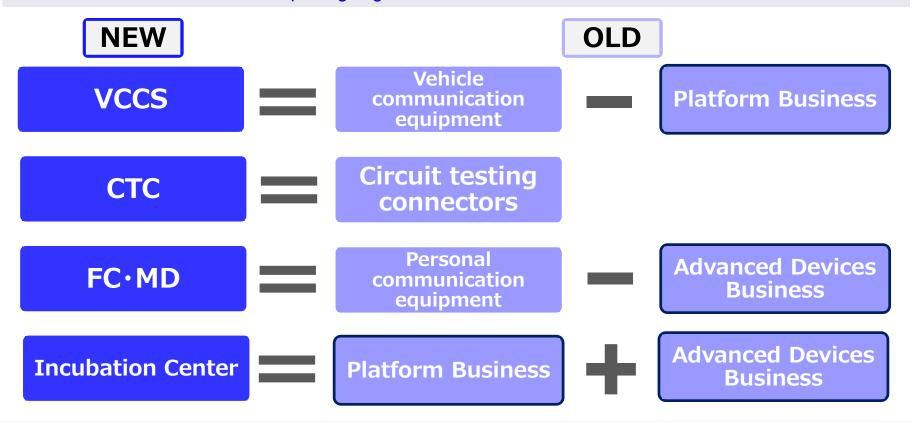
February 8, 2024



*Information contained in these materials is based on various assumptions and does not guarantee the achievement of planned values and measures in the future.

Summary of Consolidated Financial Results

Effective from the first quarter of the consolidated fiscal year under review, the Company had changed the classifications and names of its reporting segments as follows.



The Platform Business, which is part of the Incubation Center segment, works to develop more advanced and high value-added strategic products in new fields including advanced driving assistance systems (ADAS), autonomous driving, and connected cars. In addition, the Advanced Device Business promotes the development of high-speed transmission device products that boast versatility and originality to the optical communications market, with the aim of achieving high-speed, high-capacity communications.

Summary of Consolidated Financial Results

	Average exchange rate for the period USD1: ¥136.49	Average exchange rate for the period USD1: ¥143.32	(Unit: Million yen)
	Previous third quarter (Apr. – Dec. 2022) Results	Third quarter review (Apr. – Dec. 2023) Results	YoY
Net sales	60,278	57,104	▲ 5.3%
Operating profit	5,100	747	▲85.3%
Ordinary profit	6,619	1,764	▲ 73.3%
Profit	4,422	963	▲ 78.2%

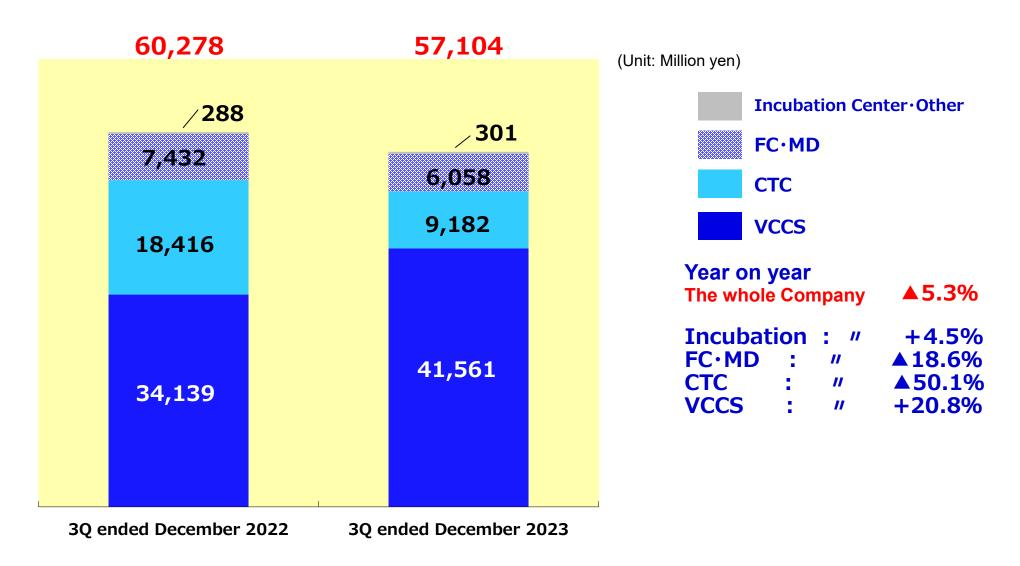
Net sales amounted to ¥57,104 million reflecting decreased year-on-year sales in both CTC and FC•MD segment, despite increased year-on-year sales in VCCS segment.

Operating profit decreased to ¥747 million because decreased profit in FC·MD segment while decreased sales and a loss in CTC and Incubation Center segment although VCCS segment profitability had been improved significantly.

Ordinary profit increased to ¥1,764 million, reflecting an exchange gain of ¥1,062 million.

Profit decreased to ¥963 million due to a decreased in ordinary profit.

Trends in Net Sales by Segment



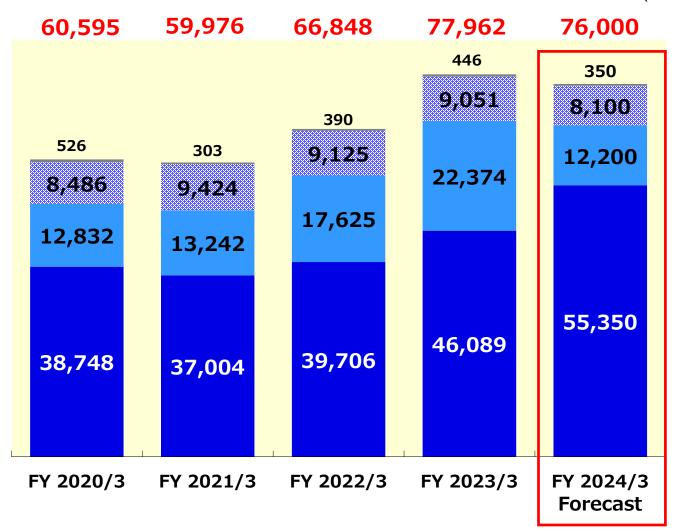
Full-year Results Forecast

	Average exchange rate for the period USD1: ¥135.49	Assumed exchange rate USD1: ¥145 (from this February to the end of this fiscal year)			(Unit: Million yen)
	FY2023/3 Results	FY2024/3 Previous forecast (Announced in Nov. 2023)	FY2024/3 Current forecast	YoY	Compared with previous forecast
Net sales	77,962	75,000	76,000	▲ 2.5%	+1.3%
Operating profit	4,739	200	1,000	▲ 78.9%	+400.0%
Ordinary profit	5,675	1,400	2,400	▲ 57.7%	+71.4%
Profit	3,147	750	1,400	▲ 55.5%	+86.7%

No revisions to the assumed exchange rate

Expected Net Sales by Segment

(Unit: Million yen)



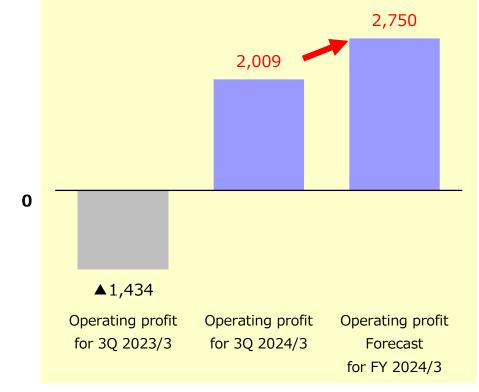
	Incub Others FC·MI	S	n Cen	ter•
	CTC			
	VCCS			
	n year ole Con		ıy	<u>▲2.5%</u>
Incub FC·MI CTC VCCS	eation D: :	: " "	<i>II</i>	▲27.7% ▲10.5% ▲45.5% +20.1%
FY 2024/3 ·Net sales				d below. million driven

- Net sales in VCCS increased ¥450 million driven by increased sales, improving profitability by business structure reform and decreased physical distribution costs
- •Net sales in CTC increased ¥200 million associated with increase in those sales.
- •Net sales in FC•MD increased ¥400 million associated with increase in those sales.

Forecast for Operating profit by segment



- < Prerequisite >
- ·A full-scale recovery in production at automobile manufacturers are continued.
- ·The global shortage of semiconductor is normalized
- →Operating profit is expected to be profitable driven by increased sales, improving profitability by business structure reform and decreased physical distribution costs.



<CTC>



- ·Downturn of semiconductor has been bottomed out and is recovered in the next fiscal year.
- →From FY2024/3 4Q to FY2025/3, operating profit is expected to be gradually recovered.



(Unit: Million yen)

Forecast for Operating profit by segment

<FC·MD>

< Prerequisite >

FC

- Market are steadily recovered in line with the customer's liquidating excess inventories
 MD
- •Demand for minimally invasive medical procedures grow
- →Operating profit is expected to be turned profitable, increased to ¥50 million.

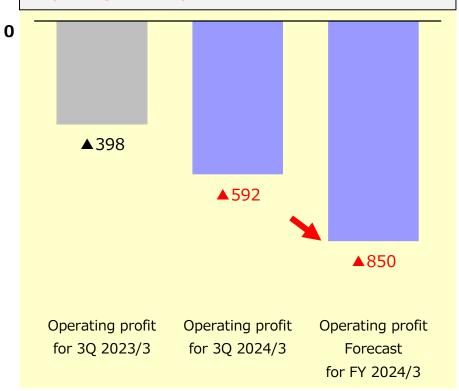


<Incubation Center>





- •The MaaS/IoT markets grow steadily by widespread adaptation of the advance of mobility and IoT
- Net sales are small scale because of focusing on development for new businesses
- →Operating loss is expected to accounts **A¥850** million.



Dividends

(Unit: Yen per share)

	FY2020/3	FY2021/3	FY2022/3	FY2023/3	FY2024/3 * Figures in parentheses are forecast.
Interim	14	16	18	25	22
Year-end	16	20	22	25	(22)
Annual	30	36	40	50	(44)
Consolidated payout ratio	17.7%	19.5%	19.8%	37.0%	(73.3%)

No revisions to dividend forecast